# **Financial Report**

## **CEPF Quarterly Report**

## Income Statement for 12 Months Ending 06/30/18

venue - CEPF	Current Year
Contributions	4,308
Gain/(Loss) on EU Foreign Exchange <sup>1</sup>	(2,362)
Gain/(Loss) on PAF2 Foreign Exchange <sup>1</sup>	6,670
Bank Interest Earned <sup>7</sup>	122,267
Total Revenue	126,575

	Grant	Grants Awarded <sup>2</sup> 07/01/17 - 06/30/18			Payments on Grants <sup>3</sup>			
ants by hotspot	07/01/3				07/01/17 - 06/30/18			
	FY18 Approved			FY18 Approved				
Hotspot	Spending Plan	Actual YTD	%	Spending Plan	Actual YTD	%		
Carribean 2	1,350,000	-	0%	550,000	-	0%		
Cerrado	2,150,000	2,173,799	101%	1,030,000	851,138	83%		
East Melanesian Islands	1,200,000	949,039	79%	1,260,000	903,005	72%		
Eastern Afromontane	1,750,000	1,587,097	91%	1,160,000	1,536,225	132%		
Guinean Forests of West Africa 2	2,000,000	2,548,543	127%	1,030,000	888,890	86%		
Indo-Burma 2	800,000	1,177,012	147%	1,560,000	2,296,422	147%		
Madagascar & Indian Ocean Islands 2	1,700,000	1,868,858	110%	1,690,000	1,958,638	116%		
Mediterranean	-	(251,250)	0%	230,000	412,604	179%		
Mediterranean 2	1,800,000	1,899,786	106%	550,000	292,371	53%		
Mountains of Central Asia	1,700,000	-	0%	550,000	-	0%		
Multiple Hotspots	100,000	-	0%	100,000	8,953	9%		
Tropical Andes 3	2,100,000	1,040,318	50%	1,430,000	2,285,053	160%		
Wallacea	1,000,000	1,146,804	115%	1,120,000	1,563,335	140%		
Total Grants	17,650,000	14,140,008	80%	12,260,000	12,996,632	106%		

Operational Costs	Spending plan	Actual YTD	<b>%</b>	
Operating Costs	2,731,243	2,717,666		
Management Fee	518,663	478,529	92%	
Total Operations	3,249,906	3,196,195	98%	
Preparation			%	
Total Preparation	650,000	82,693	13%	
Donor-earmarked			%	
Website Redesign	100,000	45,000	45%	
Special Projects			%	
Audit Fee	45,000	40,000	89%	
Fundraising	42,000	55,667	133%	
Grant Management System & Website <sup>4</sup>	75,000	50,513	67%	
Total Special Projects	162,000	146,180	90%	
Total Expense	21.811.906	17.610.076	81%	

### Fund Balance at 06/30/18

Dalatice at 00/30/10		
Bank Balance		11,122,829
Investments <sup>5</sup>		5,658,909
Accounts Receivable <sup>6</sup>		30,451,640
Conservation International	25,000,000	
European Union	960,134	
Global Environment Facility (CI Project Agency)	4,191,506	
The Leona M. and Harry B. Helmsley Charitable Trust	300,000	
Grants Payable		(25,369,247)
Amount due (to)/from CI		713,589
Total Fund Balance		22,577,720

<sup>&</sup>lt;sup>1</sup> Gain/(Loss) on Foreign Exchange: Due to foreign exchange rate change applied to the unpaid contribution from the EU (entrusted to the WB) from July 1, 2017 to June 30, 2018 of 1.1409 to 1.1381. Total multi-year change is a loss of \$2,979,495. For the contribution from FPA2, a gain was realized of \$6.670.

<sup>&</sup>lt;sup>2</sup> Grants Awarded: Amounts are reported based on the countersignature date of the award. Negative amounts represent grant deobligations.

<sup>&</sup>lt;sup>3</sup> Payments on Grants: Includes payments on grants awarded in prior years.

 $<sup>^4\,</sup>$  Upgrade of CEPF grant management system approved by Donor Council in January 2014.

<sup>&</sup>lt;sup>5</sup> Investments: \$30M transferred to UBS investment account in December 2014 as approved by Donor Council in June 2014. CEPF proactively manages its cashflow needs and will make transfers between the investment account and the operarting account based on cashflow projections.

<sup>&</sup>lt;sup>6</sup> Accounts Receivable, Dates & Amounts: The Leona M. and Harry B. Helmsley Charitable Trust (02/28/19 - \$300k). Other active funders are invoiced based upon quarterly cash advance requests.

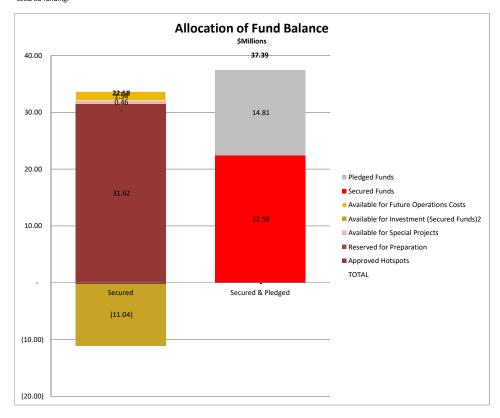
<sup>&</sup>lt;sup>7</sup> Bank Interest Earned: Figure accounts for bank interest income net of fees and excludes unrealized gains/losses.

# Summary of Available Resources as of 06/30/18

Total Available Resources - secured and pledged funds	37,390,720	
Total Available for Investment - secured and pledged funds		1,547,275
Balance for Investment (Pledged Funds)		12,591,050
Preparation	-	
Operations Costs on Pledged Funds	2,221,950	
Pledged Funds <sup>1</sup>	14,813,000	
Available for Investment (Secured Funds) <sup>2</sup>		(11,043,775)
Available for Special Projects	464,112	
Available for Future Operations Costs	1,535,699	
Approved Hotspots	31,621,683	
Reserved for Preparation	-	
Allocated to:		
Fund Balance		22,577,720
Expenses to Date	290,363,266	
Revenue to Date	312,940,985	

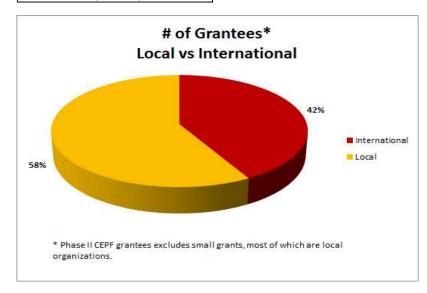
<sup>&</sup>lt;sup>1</sup> Includes \$14,813,000 from the Government of Japan.

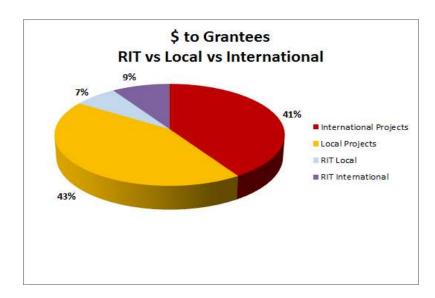
<sup>&</sup>lt;sup>2</sup> The secured funds available for investment are in a temporary deficit. Approval for increased spending authorities was granted based on Pledged Funds as noted in footnote 1 above. The deficit will be managed by restricting commitments made in approved hotspots to secured funding.

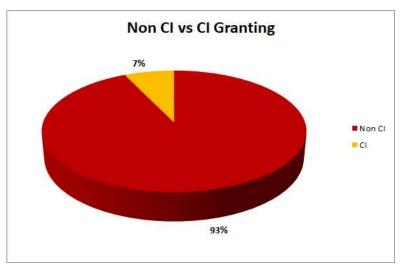


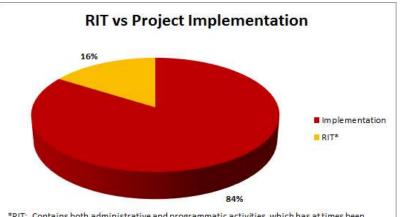
# CEPF Phase II Grant Portfolio as of 06/30/18

Number of Grantees: 732 Amount Granted (US \$000s): \$ 132,887









\*RIT: Contains both administrative and programmatic activities, which has at times been contracted through combined and separate TORs during Phase 2 as approved by the Donor Council.

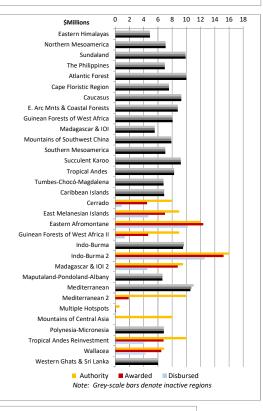
#### **CEPF Quarterly Report**

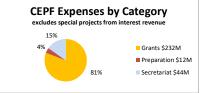
#### Income Statement from Inception to 06/30/18 (US \$000s)

Pevenue	CEPF I	CEPF II & III	Total	Pledged
l'Agence Française de Développement	0	27,117	27,117	0
Conservation International	25,000	50,000	75,000	0
European Union	0	20,176	20,176	0
Global Environmental Facility (WB Trust)	25,000	20,000	45,000	0
Global Environmental Facility (CI Project Agency) <sup>2</sup>		10,000	10,000	0
Government of Japan	24,750	9,875	34,625	14,813
MacArthur Foundation	25,000	12,425	37,425	0
The World Bank	25,000	25,000	50,000	0
Regional Donors <sup>1</sup>	0	10,238	10,238	0
Interest earned	1,871	1,489	3,360	0
Total Revenue to Date	126,621	186,320	312,941	14,813

\$Millions	0	10	20	30	40	50	60	70	80
AFD									
CI									
EU									
GEF (WB Trust)									
GEF (CI Project Agency)									
Japan									
MacArthur									
World Bank									
Regional Donors									
Interest									
	<b>C</b>	EPF I	CEPF	II & II	I ■ PI	edged			

Expense	CEPF I	CEPF II & III	Total	Total	CEPF II & III
Grants by hotspot	Awarded	Awarded	Awarded	Disbursed	Balance
CEPF I only					
Eastern Himalayas	4,883	0	4,883	4,883	0
Northern Mesoamerica	7,079	0	7,079	7,079	0
Sundaland	9,901	0	9,901	9,901	0
The Philippines	6,970	0	6,970	6,970	0
CEPF I and CEPF II consolidation					
Atlantic Forest	7,615	2,395	10,010	10,010	0
Cape Floristic Region	5,966	1,585	7,551	7,551	0
Caucasus	8,298	990	9,288	9,288	0
E. Arc Mnts & Coastal Forests	7,064	1,726	8,790	8,787	0
Guinean Forests of West Africa	6,165	1,907	8,073	8,073	0
Madagascar & IOI	4,170	1,386	5,556	5,556	0
Mountains of Southwest China	6,535	1,351	7,886	7,888	0
Southern Mesoamerica	5,411	1,636	7,047	7,047	0
Succulent Karoo	7,834	1,387	9,221	9,221	0
Tropical Andes	6,130	2,157	8,287	8,287	0
Tumbes-Chocó-Magdalena	4,952	1,846	6,798	6,798	0
Consolidation (unallocated)	0	0	0	0	56
CEPF II and CEPF III					
Caribbean Islands	0	6,872	6,872	6,874	28
Cerrado	0	4,467	4,467	902	3,533
East Melanesian Islands	0	6,998	6,998	4,685	2,002
Eastern Afromontane	0	12,382	12,382	10,211	(382)
Guinean Forests of West Africa II	0	4,644	4,644	1,340	4,356
Indo-Burma	0	9,657	9,657	9,539	0
Indo-Burma 2	0	15,232	15,232	12,577	734
Madagascar & IOI 2	0	8,806	8,806	4,527	734
Maputaland-Pondoland-Albany	0	6,647	6,647	6,638	3
Mediterranean	0	10,714	10,714	10,566	303
Mediterranean 2	0	1,900	1,900	0	8,100
Mountains of Central Asia	0	0	0	0	8,000
Multiple Hotspots	0	79	79	97	521
Polynesia-Micronesia	0	6,829	6,829	6,829	0
Tropical Andes Reinvestment	0	6,791	6,791	4,070	3,209
Wallacea	0	6,473	6,473	4,280	377
Western Ghats & Sri Lanka	0	6,028	6,028	6,016	49
Total Grants to Date	98,974	132,887	231,860	206,491	31,622
Other Expenses to Date					
Preparation	6,714	4,845	11,559		
GEF-PPG	0	200	200		
Special Projects	349	2,547	2,895		
Operations Costs	17,659	26,189	43,848		
Total Other Expenses to Date	24,722	33,781	58,503		





<sup>&</sup>lt;sup>1</sup> Regional donors include The Margaret A. Cargill Foundation for IndoBurma 2 and Wallacea; MAVA Foundation and The Prince Albert II of Monaco Foundation for the Mediterranean; and The Leona M. and Harry B. Helmsley Charitable Trust for Madagascar & Indian Ocean Islands and Myanmar.

123,695

166,668

290,363

22,578

Total Expense

Fund Balance

<sup>&</sup>lt;sup>2</sup> Full project value of \$10.682M, of which \$10M is direct support to CEPF program.